

## Promotion & Dashboard Guide

# SENTEXT



\*Please add the compliance info sent in your SenText Welcome Email to any self created Copy or Media.



#### The #1 way to grow your list is a Website Pop Up!

- If you haven't already, make sure your promotion image is a Pop up on your website! At the very least add as a slider to your website. We can do it for free, if your web management system is compatible.
- Also add your image to your Google Listing photos as well.
- Send A VIP Club Launch Announcement out and then continually to your Email List.



#### **Social Media Ideas**

- Share your SenText Keyword jpeg images every other day for the first 3 months! Pin to the top of your page to keep resharing easily. Only 2% of your fans see your posts organically, so posting it often will allow different people to see it each time.
- Do a video and/or FB LIVE promoting your new Mobile VIP Club. Explain how to join and you can also offer a like, comment and share contest if you hit a certain number of opt ins! FB Live works too! Hold up your sign and phone to show them!

## Promotion

\*Please add the compliance info sent in your SenText Welcome Email to any self created Copy or Media

Promote everywhere in all media assets!



#### Signage and Personal Invites!

- We can provide on location signage at cost plus shipping!
- Keep it replenished! ALWAYS HAVE SIGNAGE.
- You can re-order on our website <u>HERE:</u>
- You can also have us design and you can order locally.
- You can print out your 8.5 x 11 image & display everywhere!
- Run employee incentives to hit huge sign up numbers as a team!

**Ask Your Audience:** 

" Are you in our VIP Club?"

and point to a sign is all you need to do!

Offer them the chance to join when they enter or before they cash out! Get them to join while they are there to make sure you can reach them again!



In a study by <u>Vibes</u>, offering an incentive for customers to participate in your SMS program will increase subscriber growth by 520%.



Have all Employees join!

YES ES to receive this examples from ! Up to 4 msgs/ wk. Msg&Data rates may apply. Msgs sent from automated system. Consent not needed

es

2/2 to purchase goods/ services. Rply stop2end, o4help

for trying out

Make sure customers reply YES on their phone before redeeming and check EXP date!



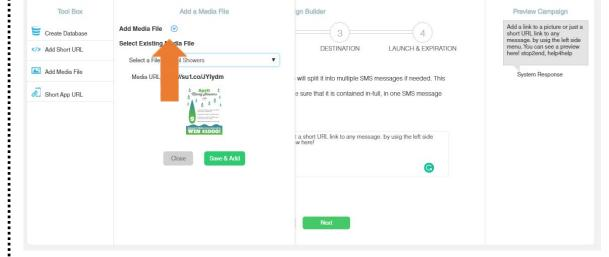
Send VIP Offers & Alerts Consistently at least 1-2 times per week Make it fun, and exclusive!



Easy and takes 2 minutes!

\*Always include your business name, limitations and proofread before sending!

Dashboard		<u>i</u>	) Q 7		T2W		LZW-R	T2Q	123-е
Quick Broadcast	Yesterday = July 02, 2018	Auto-Responder	Broadcast	Survey	T2W-Xth	Data Collection	T2W-Rand	T2Q-Xth	T2Q-Rand
Campaign Name Shortcode: 51660 Select Database •	10 8 6 4			•			(	Opt-Out	
Enter your message here	2 ooh orh ozh osh o4h o5h o6h o7h o8	8h 09h 10h 11h 12h 13	3h 14h 15h 16h	17h 18h 19i	h 20h 21h 22l	h 23h	(	)%	
	SMS Total MT sent	No data availabl	e	Subsc	ribers <sup>Total Acti</sup> 490	ve )	Verizon AT&T		



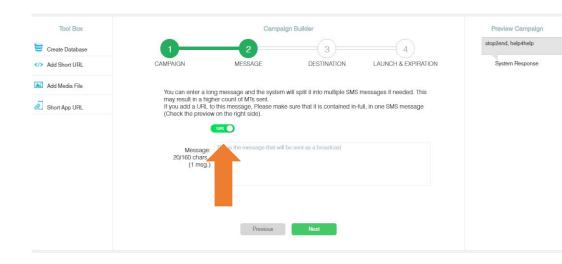
- Login to <u>subscribers.sentextsolutions.com</u> with 1. your username and password. Be sure to save login info and bookmark to your browser so you have easy access!
- Hover over SMS Campaign and then click 2. Broadcast, name your campaign, click next!

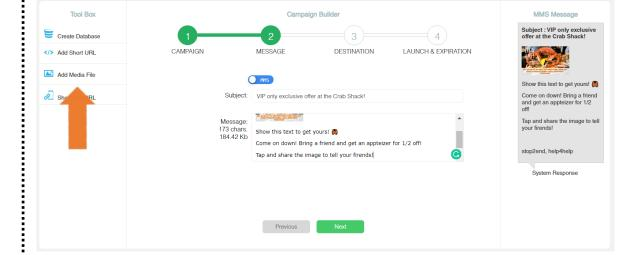
3. Add any Short URL links or pictures into your gallery from the left side menu. You can add a link to anything, social media for sharing, video, pictures. Images must be under 500k. Then type your message and click "next." Each time you add one it will be saved for reuse.



Make your messages POP for more engagement!

\*Always include your business name, limitations and proofread before sending!





- 1. If you have signed up for optional MMS services, you will see the SMS toggle. To send an MMS (picture shows in the message) click on the toggle and switch to MMS.
- 2. Click on Add Media File and proceed as in last slide. File size must be 500k and under. There are various apps to resize your images via phone. You can use <u>picmonkey.com</u> or canva.com on a pc.

3. With MMS you can add a Bold title, more characters and you can also can add links and emojis!

For Emojis: If typing text from a PC you would need to use Chrome and the <u>free extension</u> <u>from Joypixel.</u>



	Campaign Builder					
	2		-3-			
CAMPAIGN	MESSAGE		DESTINATION			
Destination Database:	search	Add All se	earch			
	BDAY1527 LIST (94 / 94)	+				
	CURE CONTEST (11 / 11)	+				
	CURE LIST (7 / 7)	+				
	CURECON 2/2 LIST (5 / 5)	+				
	CURECON LIST (12 / 12)	+				
	CURECON2 (13 / 13)	+				

### 4. Select any and all lists you would like to include.

Tip: You can also choose the filter option to send to yourself only, but you will have to reset up your campaign again. Please do not copy and paste into a new campaign as it causes undesired characters. Scroll down below the fold, select filter by, enter your phone with no spaces, check results then send.



#### 5. Schedule or just hit LAUNCH!

Your messages are on their way!



Go to your main dashboard and click on SHORT URL. This will bring you to all the URLS used.

You can see the # accessed.

٠

Go to the right of the screen and click on the circle with 3 dots.

Select the pie chart for more details!

Se	elect Status	• GO	Reset						-	
	Short URL Title 🗢	Client \$	Short URL 🗢	Long URL (Go to URL) 🗢	Source \$	Created \$	Status	Last Used \$	#Accessed \$	Actions
	sample	SenText Management	http://su1.co/sSI UgA	http://su1.co/images/ media/MM- 1553808212-jade- and	Media File URL	2019-03-28 17:23:35	Enabled	2019-03-28 17:23:53	1	 8 1
	3/7 call	SenText Management	http://su1.co/niQ T7W	https://sentextsolution s.us16.list- manage.com/trac	Short URL	2019-03-07 08:39:27	Enabled	2019-06-24 15:41:39	141	
	March Fast Cash Bonus	SenText Management	http://su1.co/Sc0 qfE	https://goo.gl/forms/A wDPKiKxgOHmPecJ3	Short URL	2019-03-04 17:31:03	Enabled	2019-06-24 15:42:12	450	
	5/8 paperwork training	SenText Management	http://su1.co/uZ moFT	https://attendee.goto webinar.com/register/8 5116090	Short URL	2018-05-08 14:35:31	Enabled	2019-08-06 21:12:22	537	
	Conference Call - 2/22/18	SenText Management	http://su1.co/e7S NjU	https://attendee.goto webinar.com/register/5 8403488	Short URL	2018-02-19 10:19:49	Enabled	2019-08-06 21:13:09	310	
	Calendar	SenText Management	http://su1.co/GF 20Qy	http://www.sentextsol utions.com/events/	Short URL	2018-02-13 12:17:39	Enabled	2019-08-06 21:13:12	261	
	National Conference Call	SenText Management	http://su1.co/71q 6SD	https://attendee.goto webinar.com/register/4 0054684	Short URL	2018-02-12 16:55:27	Enabled	2019-08-06 21:13:11	556	

https://sentextsolutions.us16.list-manage.com/track/click? u=adba45e731244e7ce55612e64&id=23903ba04f&e=205889b5ce

Long URL: 6 https://sentextsolutions.us16.list-manage.com/track/cli[...]

Short URL:	📾 http://	/su1.co/niQT7W	





- Set up a tracking system to add up the total redemption you get! Set up a Text Club Key on your POS that is changeable.
- 1. If you can, use a simple spread sheet and track written info as well. As long as you track it you can see how much profit you are making.
- 3. The more engaging the offer, the better the response!



\*ROI varies per Marketing Partner based on offers, avg ticket, frequency and audience size. This illustration does not reflect actual results.



#### Have a Question? Need Help? Want Advice?

- 1. Call or Text your Mobile Marketing Consultant for Assistance! *Or...*
- 2. Call or email Merchant Support! 1-800-211-2001 merchantsupport@sentextsolutions.com

3. Get your free <u>Ultimate Text Marketing Calendar!</u> Just add to your google or i-calendar! Get ideas for promotions each day right on your Mobile or Desktop Device!



#### Now You Can SenText With Success!